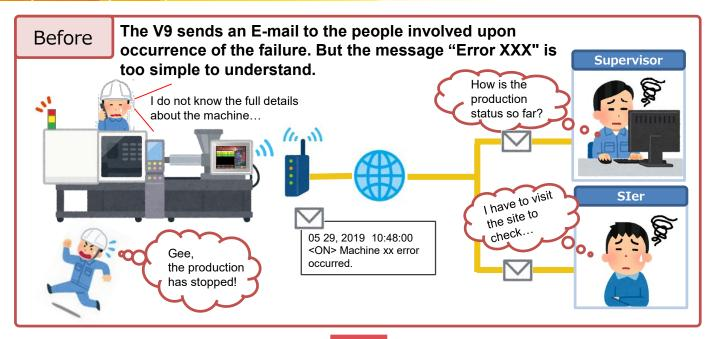
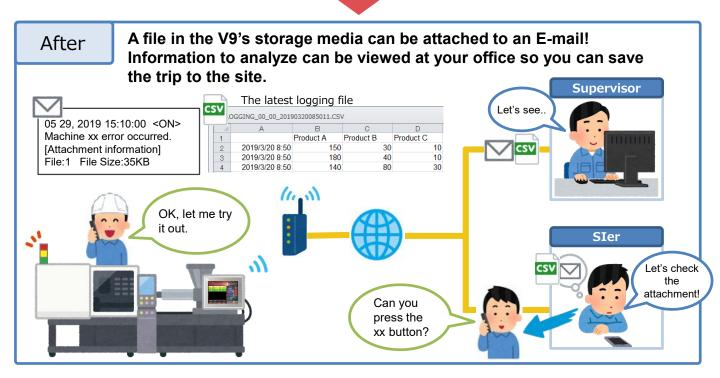


[Suggestion for operational improvement]

V9 sends an E-mail with attachments for quick problem-solving!



Get a little creative with the V9's E-Mail transmission function!



See reverse for details.

Configuration of Settings

1. E-Mail settings

(when using it for the first time)

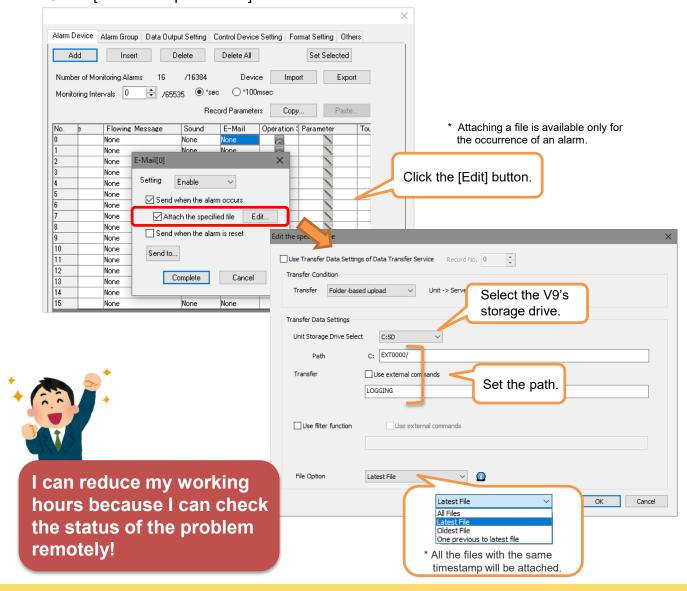
[System Setting] > [Ethernet Communication] > [E-Mail]

*For more details, please refer to V9 Reference Manual 2.



2. E-Mail settings in Alarm Block (V-SFT Ver. 6.0.32.0 or later)

[System Setting] > [Alarm Block No. x] > [Alarm Device] tab > [E-Mail: Enable] > Check [Attach the specified file]



Hakko Electronics Co., Ltd.