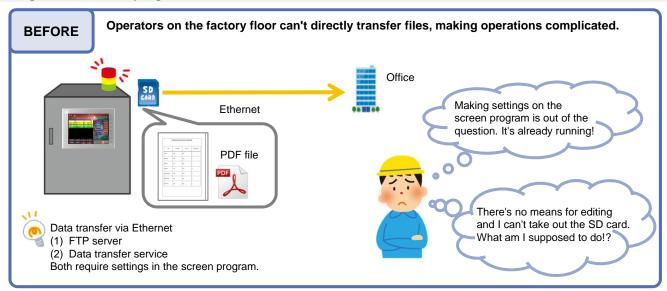
### **V9 Series Data Transfer Viewer Function**

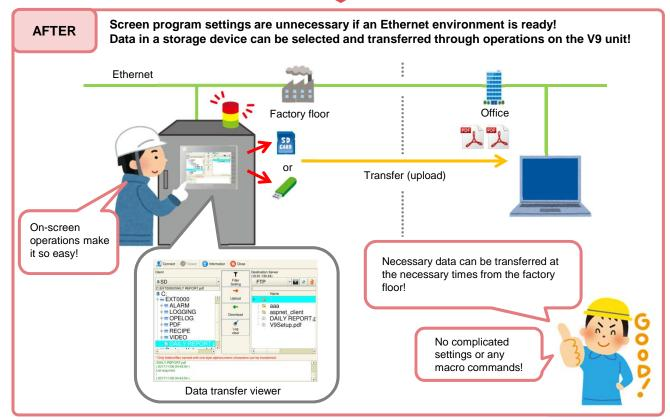
Issue No. 97 (June 2017)

The "data transfer viewer" function is now newly available.

Data can be transferred easily between the storage device of a V9 series unit and a server without any settings in the screen program.

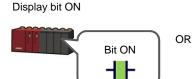


## Data transfer viewer is the answer!



## Easy Selection of Files for Transfer, Folders, and Servers for Connection

(1) Data transfer viewer display

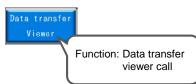






Switch function

OR



(2) [Connect] menu: Configure target server settings.



(3) [Viewer] menu: Select the data for transfer and the destination folder and then upload.



#### In addition, the filter function facilitates searching for target files!

For example, if you want to transfer only CSV files located in a specific folder...

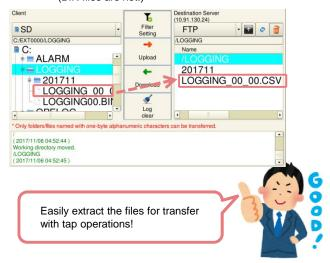
 Set the filter menu switch to [ON]. Input "\*.csv" for a wildcard search.



(2) Select the transfer source and destination folders and then upload.



(3) Only CSV files are uploaded to the server. (BIN files are not.)



The function can be used even on delivered units. Effortless data utilization with data transfer viewer might be just what you need!

# Hakko Electronics Co., Ltd.

Overseas Sales Dept.
TEL: +81-76-274-2144 FAX: +81-76-274-5136
http://monitouch.fujielectric.com/