

MONITOUCH EXPRESS

V-SFT Ver. 6 Ver. 6.0.4.0 - new features and emulator Issue No. 64 December 2014

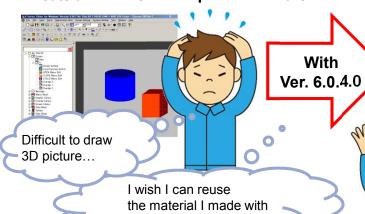
- 1. Copy and paste objects from MS OFFICE
- 2. Line width designation in point
- 3. PLC ladder transfer function (path-through)
- 4. Emulator (ver. 6.0.2.0 and later)

1. Copy and paste objects from MS OFFICE

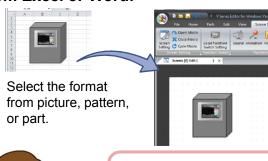
NEW

<Before>
When you want to show machine image:

- Use square or circle object
- Create a BMP file with separate software



You can copy and paste objects from Excel or Word!



Much faster if you reuse OFFICE document you made before!

Your favorite image can be imported very easily!

*Letters and objects of MS Office

2. Line width designation in point

Excel and Word!

NEW

<Before>

Only thin/thick lines are the options.



To make them thicker...

You needed to

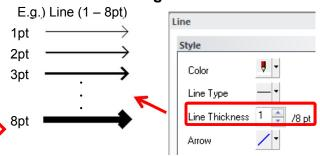
- prepare patterns
- create own object

etc.

It has a lot of trouble to prepare them every time...



Line width is changeable.



Available for line, square, and circle.

Line with your desired width is possible with simple setting!

Attribute such as length is also changeable even after placing on a screen.

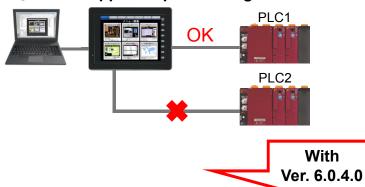




3. PLC ladder transfer function (path-through)

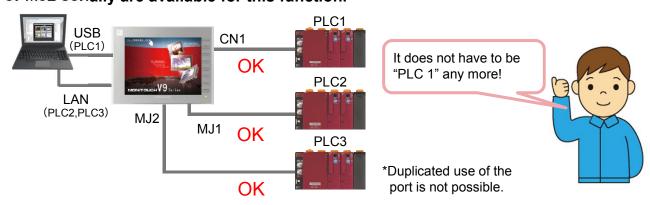
NEW



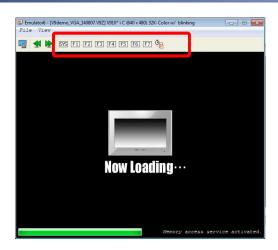


I want to download my PLC program to PLC 2 as well ...

Any PLCs which support path-through and are connected to CN1, MJ1, or MJ2 serially are available for this function.

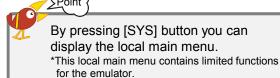


4. Emulator (ver. 6.0.2.0 and later)



Powerful additional features:

- Function switches
 You can check the operation of even function switches.
- Accurate font reproduction
 Much closer image to the V9 unit.



Hakko Electronics Co., Ltd.

Overseas Sales Department
TEL: +81-76-274-2144 FAX: +81-76-274-5136
http://monitouch.fujielectric.com/